



2018 OFFICE MARKET QUICK LOOK

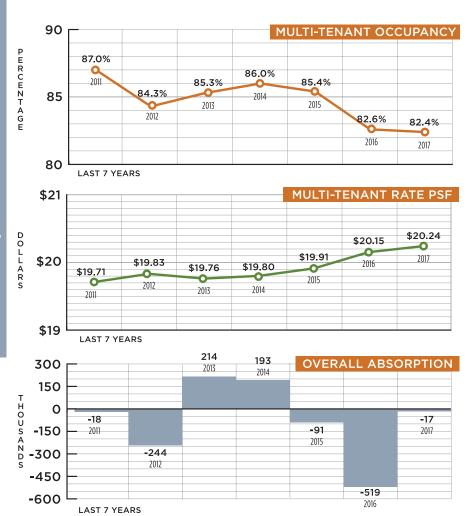


# 27.2 MILLION SQUARE FEET

## **2017 OVERALL AVERAGES**

OCCUPANCY: 88.05%

RATE PSF: **\$19.74** 

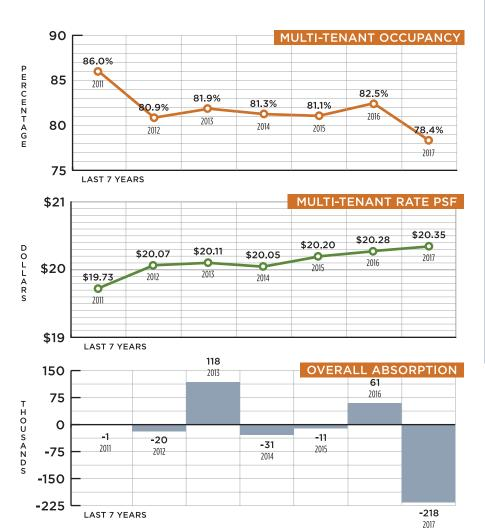






OCCUPANCY: **86.12%** 

RATE PSF: **\$19.73** 

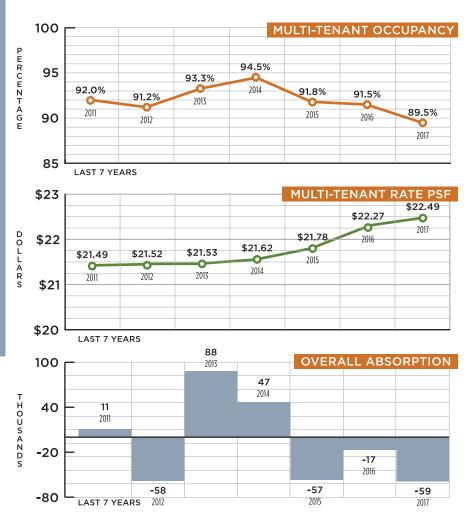


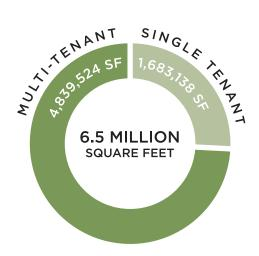




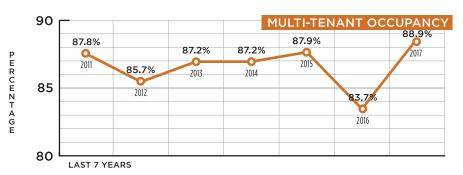
OCCUPANCY: 91.33%

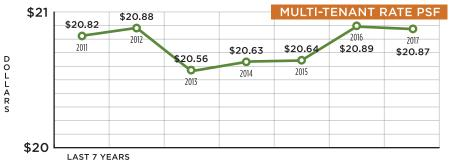
RATE PSF: **\$21.99** 





OCCUPANCY: **91.01%**RATE PSF: **\$20.52** 







DOLLARS



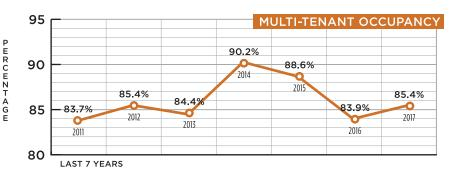
SOUTHERN / I-65

## 4.8 MILLION SQUARE FEET

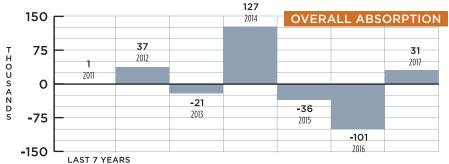
## **2017 OVERALL AVERAGES**

OCCUPANCY: 93.47%


RATE PSF: **\$18.16** 











OCCUPANCY: 70.97%

RATE PSF: **\$16.41** 

